

INSTALLATION INSTRUCTIONS

PART#: SMX-15100/15150/15200 FITS: Chevrolet/GMC •Trucks & SUVs equiped with Air-Ride-Control





INSTALLATION INSTRUCTIONS PART#: SMX-15100/15150/15200

FITS: Chevrolet/GMC •Trucks & SUVs equiped with Air-Ride-Control

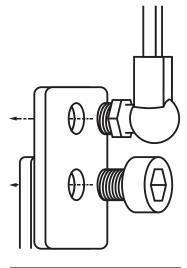


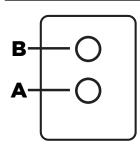
INSTALLATION

- Disconnect Air-Ride-Control linkage from bracket using a 10mm open end wrench. (FIG 1.1)
- Bolt on relocation bracket with a 5mm allen wrench to hole A. Then relocate linkage arm into the bracket hole B.

NOTICE: Do not overtighten







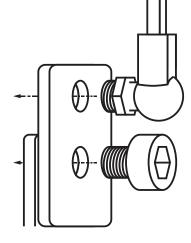
Questions? E-mail us at tech@suspensionmaxx.com or call 1.888.629.9226

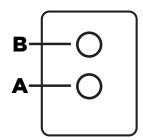
INSTALLATION

- Disconnect Air-Ride-Control linkage from bracket using a 10mm open end wrench. (FIG 1.1)
- Bolt on relocation bracket with a 5mm allen wrench to hole A. Then relocate linkage arm into the bracket hole B.

NOTICE: Do not overtighten







Questions? E-mail us at tech@suspensionmaxx.com or call 1.888.629.9226